

It is shown that one of the perspective types of metal cord for breaker layer of automobile tires are the constructions with maximal degree of rubber compound penetration at vulcanization. The constructions and technologies of metal cord productions with full rubber penetration (FRP) already in the process of treatment into rubber-cord cloth are developed at RUP "BMZ".

A. V. VEDENEEV, RUE «BMZ» Steel Cord and Wire Products Research Centre

UDC 669.

STEEL CORD WITH A COMPLETE PENETRATION OF COMPOUND INTO THE STRUCTURE

Tire industry development is always directed towards improvement of quality and life of both passenger and truck tires to increase safety of road traffic and repairability of tires [1]. Latest tire life requirements gave rise to steel cord constructions with a complete rubber penetration into steel cord structure to be used in tire breaker layers. Absence of channels without rubber in tire cord allows avoidance of the problem of steel cord corrosion due to moisture getting in between wires when a tire is punctured, as well as to reduce fretting because of wire friction during alternating bending with elongation in the result of wheel rolling. Such constructions include special tire cord (with variable geometric position of wires), e. g.: 2 + 1; 2 + 2; 3 + 2 etc., as well as open cord constructions: 1x3 OC; 1x4 OC, etc.

If compared with ordinary cord, disadvantage of constructions with variable geometric wire arrangement is an increased diameter of steel cord compared with steel cord having compact wire arrangement (Fig. 1). This will cause increased rubber consumption in tire production and higher cord filaments vibration during calendering which in its turn leads to their crossing in rubberized cord strip, i. e. to rejects.

When processing open steel cord constructions in calenders, «openness» decreases or even disappears completely due to filament tension, i. e. rubber compound penetration inside steel cord is hampered. Another disadvantage of an open construction is high elongation with low (up to 50 N) tensile loads which may impair tire reaction to steering [1].

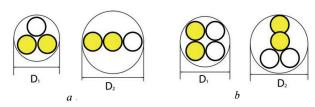


Fig. 1. Single-layer steel cord with variable geometry of wire arrangement on a lay length: a - 2 + 1xd; b - 2 + 2xd

A new concept of steel cord with high rubber penetration worked out by Bekaert – «Betru» (Bekaert total rubber penetration) is attractive because of the fact that tire cord diameter slightly exceeds diameter of a «closed» construction and during calendering «openness» of the construction is maintained for rubber penetration [2, 3].

In all «Betru» constructions wire forms a polygon (Fig. 2) in transverse projection. In this connection, for multi-layer steel cord constructions insufficient wire abutting to each other is revealed and this may lead to inner wire layer migration problems when cutting rubberized strips and in finished tires through a tire bead. This may cause instability of tire cord during compression and early tire failure.

Since 2004 RUE «BMZ» worked out methods and steel cord constructions having «Betru» advantages and eliminating drawbacks found in the above concept. Tire cord constructions manufactured with the new technology were designated «FRP» (Full Rubber Penetration) [4–6].

When «FRP» steel cord is twisted, projection of bent wire on steel cord cross-section acquires star shape. Besides, large bend radius contacting the wires of the inner layer makes additional force interaction preventing wire migration in the steel cord structure due to friction forces (Fig. 3, *a* and *b*). Moreover, small bend radius at the peak provides increased un-

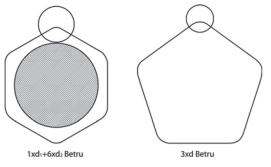


Fig. 2. View of deformed wire in cross-section of «Betru» steel cord

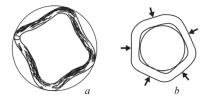
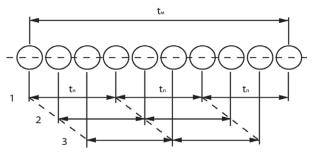


Fig. 3. a – Geometry of single wire projection on the transverse plane to steel cord axis after deformation and steel cord twisting; b – Force influence of outer layer wires on to inner layer wires



Fig. 5. Steel cord 3x0,30 HT FRP appearance

bending at tensile load compared to «Betru», thus guaranteeing clearance availability at a rather high level of tension (e. g. according to tension diagram 3x0,30 HT Betru wire unbending takes place with 60–80 N load, but 3x0,30 HT FRP steel cord wires unbend with 100–110 N load).



For better penetration of a rubber compound projections of deformed adjacent wires on to longitudinal axis of steel cord are shifted as regards to each other as shown in Fig. 4.

Samples of FRP steel cord use may be constructions: 1z3; 1z4; 1z5, 1+3; 1+4; 1+5; 1+6; 1+7; 2+5; 2+6; 2+7; 3+6; 3+7; 4+7; 5+7, etc. Star shape wires may be available both in outer layer and in the core, separately and jointly Fig.5, 6 shows steel cord 3z0,30 HT FRP appearance.

3x0,30 HT FRP cross section at different points along the steel cord length is shown in Fig. 6.

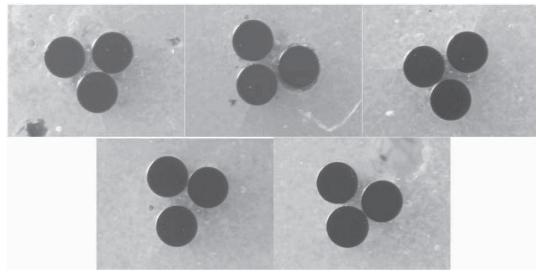


Fig. 6. Geometrical location of wires in steel cord 3x0,30 HT FRP

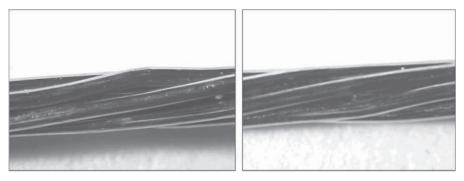


Fig. 7. Steel cord 0,40 + 6x0,38 HT FRP appearance. ×16

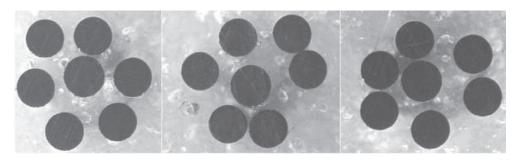


Fig. 8. Transverse arrangement of wires in steel cord 0,40 + 6x0,38 HT FRP

Table 1. Comparison of steel cord 0,40 + 6x0,38 characteristics of different constructions

Steel cord construction	Diameter, mm	Steel cord to rubber adhesion, N	Decrease of pressure, MPa	Central wire stiffening in steel cord, N	Central wire stiffening in rubberized steel cord, N
0,40 + 6x0,38 (ordinary)	1,16	889	1,0	26	334
0,40 + 6x0,38 Betru	1,25	896	0,0	29	340
0,40 + 6x0,38 FRP	1,19	894	0,0	332	357

Table 2. Comparison of steel cord 3x0,30 characteristics of different constructions

Steel cord construction	Diameter, mm	Breaking force, N	Steel cord to rubber adhesion, N	Decrease of pressure, MPa
3x0,30 (ordinary)	0,64	662	584	1,0
3x0,30 Betru	0,67	628	598	0,0
3x0,30 FRP	0,68	612	605	0,0

Another example of a specific use is steel cord 0.40 + 6x0.38 HT FRP is shown in Fig. 7, 8.

Tables 1 and 2 give comparison of steel cord 0.40 + 6x0.38 and 3x0.30 HT characteristics of different constructions.

Table 1 shows that steel cord 0,40 + 6x0,38 FRP has the highest level of central wire stiffening both in rubberized and non-rubberized steel cord by virtue of a special wire shape. Besides, in rubberized steel cord blow-through test absence of air flow via the sample evidences complete penetration of rubber.

According to table 2 steel cord 3x0,30 FRP has not only complete rubber penetration, but advanta-

geous adhesion to rubber. Obviously, this is obtained due to increase of steel cord and rubber contact area, as well as due to mechanical resistance the deformed wire to transverse movement in rubber.

Rubber penetration improvement changes steel cord behaviour in rubberized condition. Comparison of elongation diagrams of steel cord in rubberized and non-rubberized condition was carried out on samples removed from the strip (Fig. 9).

The diagram shows difference of elongation curve at the initial stage. This behavior can be explained by decrease of steel cord structural non-compactness due to filling of space between steel cord wires with rub-

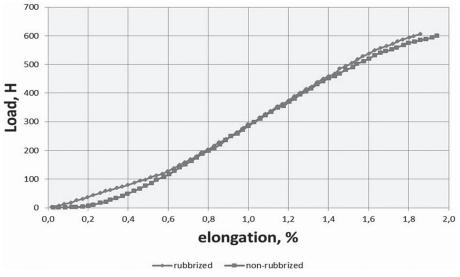


Fig. 9. Elongation diagram of 3x0,30 HT FRP rubberized and non-rubberized

Fig. 10. Geometrical arrangement of wires of steel cord 3x0,30 HT FRP with one deformed filament

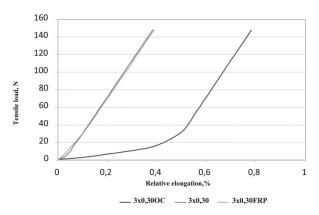


Fig. 11. Comparison of elongation diagrams of steel cord 3x0,30 with various deformation of separate filaments

ber mixture during calendering. Breaking load of rubberized and non-rubberized steel cord is approximately of the same level.

Similar result of steel cord openness for complete compound penetration into steel cord structure is obtained in twisting of steel cord 1x3 with one deformed filament according to FRP technology.

In this variant of steel cord 3x0,30 HT FRP manufacturing, two filaments have minimum residual bending deformations and are defining for relative elongation value of the whole construction. Thus, this construction combines a higher module of elasticity at elongation which actually coincides with closed constructions of steel cord (Fig. 11) and its openness for compound penetration (Fig. 10) corresponding to open steel cord constructions.

The most important test for compound flowing is hot calendaring on ЛОМК 800 calender.

So as to determine steel cord behaviour during rubber coating in the metallographic lab visually,

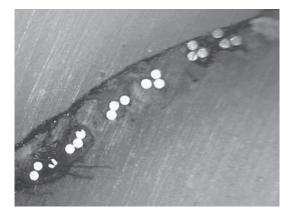


Fig. 12. Cross-section of a rubber-steel cord strip

transverse sections of rubber-coated strips were prepared (Fig. 12, 13).

In the pictures received (Fig. 12, 13) loose abutment of wires ensuring complete compound filling of steel cord structure during calendering can be seen. This evidences that steel cord retains it openness for compound at tensile loads during calendering.

Thus, we can assert that introduction of «Betru» or «FRP» steel cord is a promising direction of further development of steel cord constructions for breaker layers of tires requiring reinforcing materials with high level of adhesion to rubber, complete compound penetration into the structure, and absence of inner layer wire migration with regard to outer layer wires. Besides, «FRP» steel cord has a number of significant advantages compared to other types of steel cord. That's why it s reasonable to manufacture existing types of steel cord and develop new construction based on FRP technology.

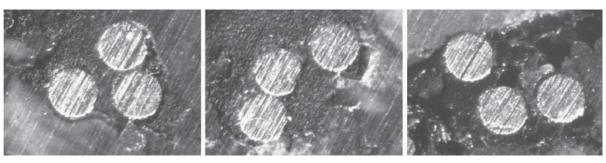


Fig. 13. Segments of a rubber-steel cord strip: geometrical arrangement of wires after calendaring

References

- 1. A r k e n s O. Economic steel cord constructions for the future // Becaert Corp. Report at the International ITEC 1996 conference, Akron, USA.
 - 2. X a v i e r D e V o s, F r a n s V a n G i e l. Open structure cord // Bekaert SA NV. Pat. No. US 5687557.
- 3. Xavier De Vos, Frans Van Giel. Steel cord and method of its production, steel cord cloth and devices for steel cord reinforcing element deformation// Bekaert SA NV. Pat. No. RU 2137869 C1.
- 4. V e d e n e e v A. V., S a v e n o k A. N., A n d r i a n o v N. V., E z h o v V. V. Steel cord with improved compound penetration. Patent for usable model BY 1427 U dd. 01.03.2004.
- 5. V e d e n e e v A. V., S a v e n o k A. N., A n d r i a n o v N. V., E z h o v V. V. Steel cord with improved compound penetration. Patent RU 2256017 C1 dd. 10.07.2005.
- 6. V e d e n e e v A. V., S a v e n o k A. N., A n d r i a n o v N. V., E z h o v V. V. Steel cord with improved compound penetration. Pat. BY 8166 C1 dd. 30.06.2006.